OTRA INFORMACIÓN RELEVANTE



PRESENTACIÓN A INVERSORES Y RESULTADOS FINANCIEROS Q1 2021 GIGAS HOSTING, S.A.

25 de mayo de 2021

En virtud de lo previsto en el artículo 17 del Reglamento (UE) nº 596/2014 sobre abuso de mercado y en el artículo 228 del texto refundido de la Ley del Mercado de Valores, aprobado por el Real Decreto Legislativo 4/2015, de 23 de octubre, y disposiciones concordantes, así como en la Circular 3/2020 del BME Growth.

Con motivo de la participación de GIGAS en el Foro MedCap 2021 virtual organizado por Bolsas y Mercados Españoles, se adjunta la presentación corporativa que será empleada en dicho foro en la presentación a inversores del día 26 de mayo 2021, y en las reuniones individuales con inversores durante el día 27 de mayo de 2021. Asimismo, la presentación adjunta será usada también en el *webinar* de presentación de resultados del primer trimestre del año, que tendrá lugar mañana 26 de mayo, a las 10.30am (CET).

Alcobendas, 25 de mayo de 2021

Diego Cabezudo Fernández de la Vega Consejero Delegado GIGAS HOSTING, S.A.

gigas



Moises Israel
Chairman



Diego Cabezudo CEO

Investors' Presentation and Q1 2021 Results

MAY 2021

gigas

Disclaimer

This document and the conference-call webcast (including the Q&A session) may contain forward-looking statements and information (hereinafter, the "Information") relating to GIGAS HOSTING S.A. or GIGAS GROUP (hereinafter "Gigas", the "Company" or the "Gigas Group"). This Information may include financial forecasts and estimates based on assumptions or statements regarding plans, objectives and expectations that make reference to different matters, such as the customer base and its evolution, organic growth, potential acquisitions, Company's results and other aspects related to the activity and financial situation of the Company. The Information can be identified, in some cases, through the use of words such as "forecast", "expectation", "anticipation", "projection", "estimates", "plan" or similar expressions or variations of such expressions.

The Information reflects the current view of Gigas with respect to future events, and as such, do not represent any guarantee of future certain fulfilment, and are subject to risks and uncertainties that could cause the final developments and results to materially differ from those expressed or implied by such Information. These risks and uncertainties include those identified in the documents containing more comprehensive information filed by Gigas, such as Annual Accounts or the Incorporation Memorandum (Sept. 2015).

Except as required by applicable law, Gigas does not assume any obligation to publicly update the Information to adapt it to events or circumstances taking place after the date of this presentation, including changes in the Company's strategy or any other circumstance.

This presentation and the conference-call webcast (including the Q&A session) contains or might contain non-audited financial information as prepared by Management. The information contained herein should therefore be considered as a whole and in conjunction with all the public information regarding the Company available, including any other documents released by the Company that may contain more detailed information. Neither this document nor the conference-call webcast (including the Q&A session) constitute an offer to purchase, sale or exchange any shares, a solicitation of any offer to purchase, sale or exchange of any shares.

Gigas' Timeline

Leading provider of cloud computing services in Spain, Portugal and Latam

Market

Launch

Madrid

Datacenter

Founded

First Converged Telco&Cloud
Operator in the Iberian Peninsula

Colombia

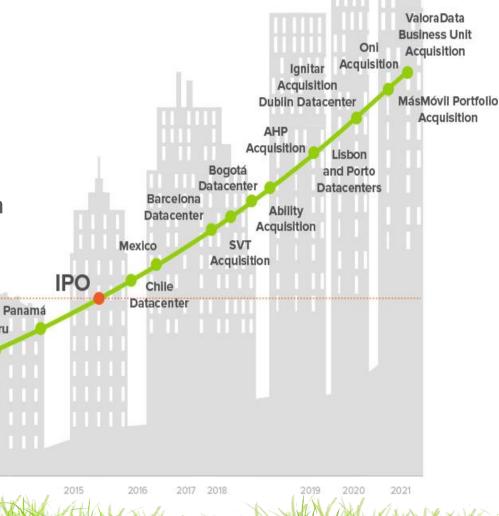
2013

Peru

Chile

Miami

Datacenter



The new B2B convergent paradigm

- Digital transformation of all businesses
 - Increasing volume, quality and reliability demands as well as security
 - Growing decentralization (working from home, internationalization, remote teams, etc.)
 - Need for wider services portfolio, covering cloud services as well enterprise comms.
 - Mid market underserved, with a lack of comprehensive offer

- Cloud continues to grow, extending beyond storage and computing
 - Cloud becoming the best performing and most efficient solution for IT infrastructure
 - Rising cloud platforms' consumption
 - Increasing need for cloud interconnection (Hybrid Cloud and multi cloud environments)

- Network functions becoming virtualized
- Possibility to deliver VPN, firewall and other network services with an IT approach, better competing with traditional telco services

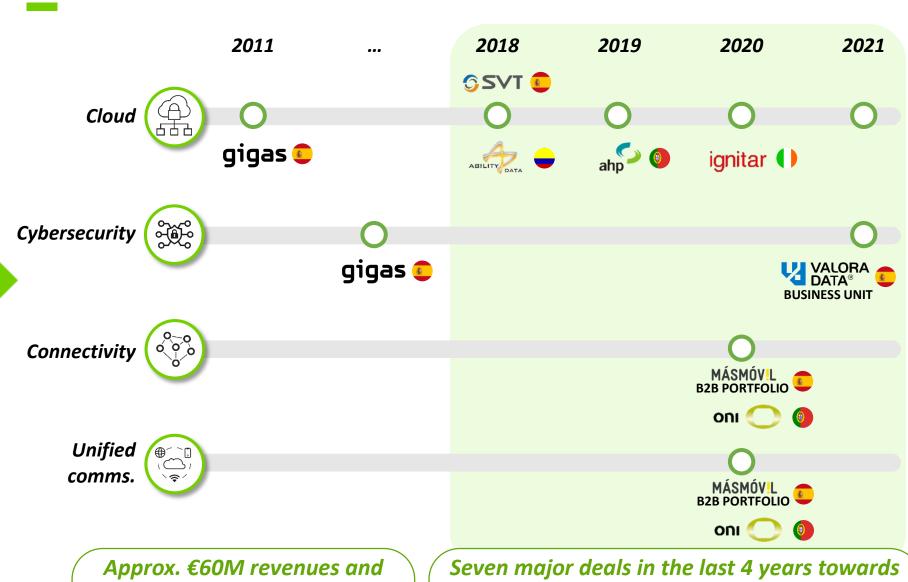
B2B market

opportunity

- Traditional Telcos not providing convergent offering (cloud/IT, security and communications)
- 3 Convergence of cloud/IT, security and communications

SOURCE: Arthur D. Little, Gartner, Gigas

Convergence through best-in-class acquisitions



€12M EBITDA PROFORMA

building a compelling convergent proposition

A B2B portfolio built for the digital era

Building a forward-looking portfolio...

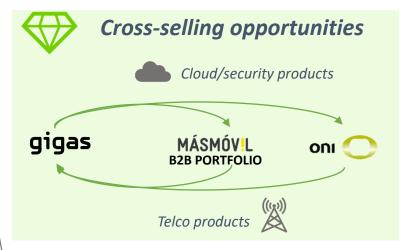
Current New services Hybrid and multi Cloud IaaS PaaS SAPTM Cloud Cloud SD-WAN Disaster recovery £ Cloud Backup Managed services Firewall as a service Clean traffic Disaster Recovery Cyber-Secure access service edge security Internet connectivity Global load balancing 000 Site interconnection Secure remote access & VPN Connectivity



SIP Trunk VoIP Collaborative services Fixed Voice

Mobile communications Cloud PBX Fixed Mobile Convergence

...unlocking significant value for Gigas and its clients





Strategic positioning and size of Gigas vs. peers

	Revenues (€M 2019/18, % 5yr-CAGR)	Geographies	Cloud	Unif. Comms.	Connectivity Fixed Mobile	Cybersecurity
evolutic	328 -3%2	<u>*</u>	~	✓	✓ X	✓
	169 16%		✓	✓	✓ X	✓
redcentric	99 -5%		✓	✓	✓ X	✓
gigas ⁽¹⁾	60 28%³		✓	✓	✓ ✓	✓ ★
VIONOVO by Welcome Italia	58 11%	0	✓	√	√ ✓	~
Jacobar network	54 20%	•	✓	✓	✓ X	✓
timico	49 5%²		✓	✓	✓ X	✓
⊘ sarenet	21 9%	<u>ac</u>	✓	✓	✓ ✓	✓
⟨ < Voz Telecom	11 4%2	<u> </u>	X	✓	✓ ✓	X
gigas ⁽⁴⁾	11 28%³		✓	X	X X	1

Source: Arthur D. Little analysis

Notes: (1) 2020 figures; does not include ONI, ValoraData or MásMóvil revenues

(2) CAGR 2014-2018

(3) CAGR 2014-2020, does not take into account ONI & MásMóvil's business

(4) Includes ONI, ValoraData and MásMóvil revenues

Trusted by more than 10,000 business customers





















































L'OCCITANE













































































An experienced team with a successful track-record



MOISÉS ISRAEL, PRESIDENTE NO EJECUTIVO. Ha ocupado desde 1985 varios puestos directivos en bancos como Citibank, Santander Investment y Merrill Lynch, además de haber sido Consejero Delegado de Ya.com, proveedor de acceso a Internet (ISP) adquirido por T-Online (Deutsche Telekom), en el periodo 2000-2003. Igualmente, fue socio de la boutique de Banca de Inversión Atlas Capital entre 2004 y 2011. En la actualidad es inversor en diversas empresas tecnológicas y consejero independiente de Banca March. Es Ingeniero Industrial y de Gestión y MBA por Tel Aviv University.



DIEGO CABEZUDO, CEO. Anteriormente CEO de AGS, compañía de servicios IT gestionados donde expandió el negocio internacionalmente. Previamente fue COO de FON Wireless, la mayor red global de WiFi y Responsable de Estrategia para el operador móvil O2, liderando, entre otros, el despliegue y lanzamiento de la red 3G en Irlanda. Comenzó su trayectoria profesional en 1995 en el operador de cable TeleCable y trabajó también como Consultor de Estrategia para Telcos en DMR, Fujitsu Consulting y Coleago Consulting. Es Ingeniero de Telecomunicaciones y MBA por la London Business School.

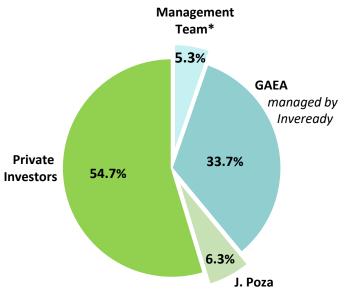


JOSÉ ANTONIO ARRIBAS, COO. Anteriormente trabajó fue CTO de la compañía de consultoría IT y servicios gestionados AGS, siendo también responsable de estrategia de producto y proyectos, para España y Latinoamérica. Previamente desempeñó su labor como CTO en FON Wireless, donde creó y desarrolló los servicios técnicos de la compañía, ofrecidos en 14 países. Fue también Director Técnico de Ya.com (Deutsche Telekom Group) desarrollando servicios y soportando operaciones para cientos de miles de usuarios finales y empresas y responsable de sistemas de los servicios ISP de Retevisión.



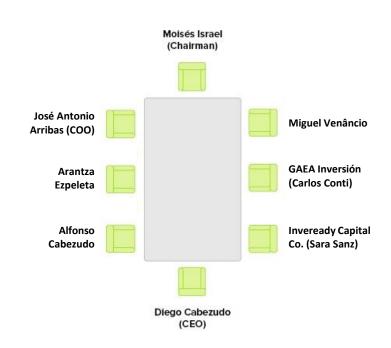
JAVIER CAÑETE, CFO y DIRECTOR GENERAL. Hasta 2020 fue el Director Financiero en Grupo Zener. Previamente, y como Director de Control de Gestión del Grupo Euskaltel, desarrolló los planes de negocio del Grupo para su expansión a nivel nacional. Desde 1995 desempeñó funciones de Director de Finanzas, Administración y Recursos Humanos en TeleCable, operador de telecomunicaciones en Asturias. Javier Inició su actividad profesional en 1990, trabajando como profesional de auditoría en la firma Blanco, González y Mier, SRC. Javier es Licenciado en Ciencias Económicas y Empresariales por la Universidad de Oviedo.

Shareholders and Board of Directors



100% of Gigas 11.6 million shares are listed on the Alternative Stock Market (BME Growth) in the Madrid Stock Exchange

*There is also a stock option plan for the executive founders which represents approx.. 3.5% of the issued shares.



Board of Directors Secretary: Patricia Manca and Javier Mateos, PwC Auditor: Ernst & Young

Q1 2021 Key Highlights



Q1'21 net revenues reached €9.3M, 251% up YoY and 73% higher than budgeted, due mainly to acquisitions and earlier consolidation of ONI



Gross margin of €5.6M (60.1% of revenues) in the quarter, 197% higher than the €1.9M of same quarter last year, and 176% higher than budgeted



Adj. **EBITDA** for the quarter reached **€2.1M**, almost as much as the entire 2020, **up 215% YoY** and 74% higher than the **€1.2M** in the budget for Q1'21



Low leverage (NFD of 1.1x EBITDA budget for 2021) and **good cash position (€7.7M+)** leaving ample margin for further acquisitions



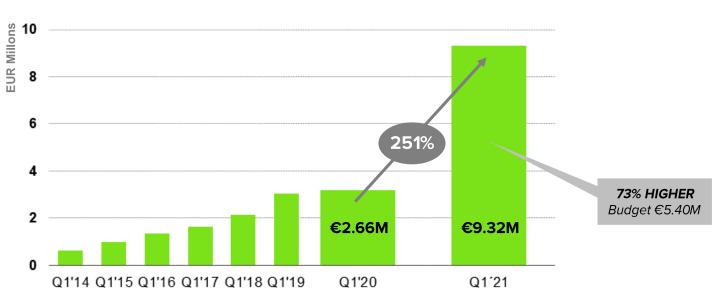
Four acquisitions in the last six months (Cloud and backup provider in Ireland and Spain, and Telcos in Spain and Portugal, shaping a group with circa €60M annual revenues and €12M EBITDA



Revenues Q1 2021

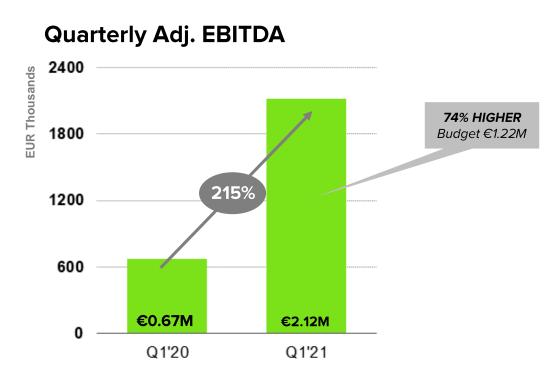
- Net revenues grew to €9.32M in the quarter, 3.5x higher than the €2.66M of same period last year, thanks to the consolidation of the customer portfolio from MasMovil and Ignitar, and also to ONI, which was partially consolidated
- Revenue figure was 73% higher than budgeted due mainly to early consolidation of ONI
- Telecommunications services represented 62.0% of total revenues, while cloud and cybersecurity represented 38.0%. ValoraData business unit acquired on the 31st of March and therefore not consolidated in these figures
- Full consolidation of ONI and ValoraData in Q2 will push revenues higher

Net Revenues



EBITDA Q1

- Adjusted (recurring) EBITDA reached €2.12M in the first quarter, 215% higher than
 the €0.67M in the same period a year ago and 74% higher than the €1.22M budgeted
 due to recent acquisitions and earlier consolidation of ONI
- After M&A costs and multiyear remuneration plans (stock options, etc.), **accounting EBITDA reached €1.84M**, much higher than Q1'20 (€0.6M) and the budget



^{*}Adjusted EBITDA represents recurring EBITDA excluding M&A related costs and multiyear remuneration plans (stock options, etc.)

Q1 2021 Results Compared to Q1 2020 and Budget

				BUDGET		
Q1 2021	% Chg.	Q1 2020	% Chg.	Q1 2021		
9,323,108	251%	2,658,707	73 %	5,398,224		
3,523,012	34%	2,631,089	15%	3,057,823		
5,789,479	-	-	148%	2,329,871		
10,618	-62%	27,618	1%	10,530		
(3,721,243)	380%	(775,053)	68%	(2,210,657)		
(3,301,024)	715%	(405,199)	88%	(1,759,503)		
(420,219)	14%	(369,854)	-7%	(451,154)		
5,601,865	197%	1,883,654	176%	3,187,566		
60.1%	-15%	70.8%	1.8%	59.0%		
(1,961,782)	114%	(917,529)	55%	(1,261,995)		
(2,248,699)	119%	(1,028,639)	58%	(1,420,225)		
286,917	158%	111,111	81%	158,230		
(1,522,281)	418%	(293,804)	115%	(707,566)		
(284,425)	-	-	-26%	(383,528)		
(631,897)	-	-	-	-		
(605,959)	106%	(293,804)	87%	(324,038)		
-	-	-	-	-		
2,117,802	215 %	672,321	74 %	1,218,006		
22.7%	-10%	25.3%	0.7%	22.6%		
	9,323,108 3,523,012 5,789,479 10,618 (3,721,243) (3,301,024) (420,219) 5,601,865 60.1% (1,961,782) (2,248,699) 286,917 (1,522,281) (284,425) (631,897) (605,959)	9,323,108 3,523,012 34% 5,789,479 - 10,618 -62% (3,721,243) 380% (3,301,024) 715% (420,219) 14% 5,601,865 197% 60.1% -15% (1,961,782) 114% (2,248,699) 119% 286,917 158% (1,522,281) 418% (284,425) - (631,897) - (605,959) 106% - - 2,117,802 215%	9,323,108 251% 2,658,707 3,523,012 34% 2,631,089 5,789,479 - - 10,618 -62% 27,618 (3,721,243) 380% (775,053) (3,301,024) 715% (405,199) (420,219) 14% (369,854) 5,601,865 197% 1,883,654 60.1% -15% 70.8% (1,961,782) 114% (917,529) (2,248,699) 119% (1,028,639) 286,917 158% 111,111 (1,522,281) - - (631,897) - - (605,959) 106% (293,804) - - - 2,117,802 215% 672,321	Q1 2021 % Chg. Q1 2020 % Chg. 9,323,108 251% 2,658,707 73% 3,523,012 34% 2,631,089 15% 5,789,479 - - 148% 10,618 -62% 27,618 1% (3,721,243) 380% (775,053) 68% (3,301,024) 715% (405,199) 88% (420,219) 14% (369,854) -7% 5,601,865 197% 1,883,654 176% 60.1% -15% 70.8% 1.8% (1,961,782) 114% (917,529) 55% (2,248,699) 119% (1,028,639) 58% 286,917 158% 111,111 81% (1,522,281) 418% (293,804) 115% (605,959) 106% (293,804) 87% 2,117,802 215% 672,321 74%		

^{*}Adjusted EBITDA represents recurring EBITDA excluding M&A related costs and multiyear remuneration plans (stock options, etc.)

2021 Budget

- New strategy to offer converged telco/cloud/cybersecurity services fueled by acquisitions which have changed the scale of the Company
- Net revenues estimated to reach €48.9M, 4.5x 2020 revenues and EBITDA estimated to reach to €10.7M, 5x 2020 accounting EBITDA. Gross Margins expected at c. 60%
- Proforma figures with ONI and ValoraData since 1st of January would reach almost
 €60M in net revenues and over €12M in EBITDA

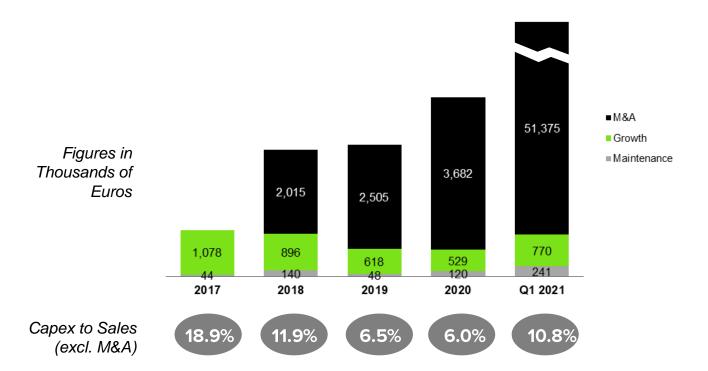
2021 CONSOLIDATED BUDGET

EUR	Q1b	Q2b	Q3b	Q4b	2021b	% Chg.	2020real
Gross Sales	6,008,274	14,511,659	14,955,975	15,709,415	51,185,322	298.0%	12,862,085
Accrued sales	(122,834)	113,818	54,134	(121,395)	(76,277)	264.5%	(20,928)
Sales, discounts and promotions	(497,746)	(575,954)	(581,357)	(593,459)	(2,248,515)	12.4%	(2,001,077)
Non-recurring income, grants and other	10,530	10,530	10,530	10,530	42,121	-35.8%	65,646
Net revenue	5,398,224	14,060,054	14,439,283	15,005,091	48,902,652	348.4%	10,905,727
Cost of sales	(2,210,656)	(5,918,162)	(6,056,941)	(6,260,849)	(20,446,608)	493.7%	(3,444,085)
Direct product costs	(1,759,503)	(5,469,145)	(5,597,722)	(5,790,811)	(18,617,181)	919.2%	(1,826,656)
Technical and operating expenses	(451,154)	(449,016)	(459,219)	(470,038)	(1,829,427)	13.1%	(1,617,429)
Gross Margin	3,187,568	8,141,892	8,382,342	8,744,242	28,456,044	284.7%	7,395,995
Gross Margin, %	59.0%	57.9%	58.1%	58.3%	58.2%	-14.7%	68.2%
Personnel Costs	(1,261,995)	(2,479,296)	(2,488,605)	(2,502,098)	(8,731,994)	137.0%	(3,684,198)
Salaries, wages and social security	(1,420,225)	(3,023,014)	(3,031,336)	(3,045,816)	(10,520,391)	151.6%	(4,182,010)
Own work capitalised	158,230	543,718	542,731	543,718	1,788,397	259.3%	497,811
Other overhead costs	(707,566)	(2,780,707)	(2,699,297)	(2,816,328)	(9,003,898)	735.5%	(1,077,710)
Adjusted EBITDA*	1,218,007	2,881,889	3,194,440	3,425,816	10,720,152	297.1%	2,699,733
Adjusted EBITDA %	22.6%	20.5%	22.1%	22.8%	21.9%	-12.0%	24.9%

Excludes M&A costs and multiyear remuneration plan (stock options and others)

CAPEX Evolution 2016-2019

- CAPEX to Sales ratio (excl. M&A and R&D) will increase significantly this year, from the 6.0% in 2020, due to the telco profile of the company and one-off integration and new product investments. **Budget for the year is €10.30M** (€0.65M in 2020) and €1.01 invested in Q1, representing 10.8% of revenues
- Large M&A Capex (€51.38M) invested in Q1 linked to MásMóvil portfolio, ONI and ValoraData acquisitions. €23.9M paid in cash during the period, 24.5M paid in Gigas' shares and €2.5M deferred 12 months)
- R&D personnel works capitalized not included as CAPEX



Debt Evolution as of 31st MAR 2021

- €51.4M invested in three acquisitions in Q1'21
 - ONI: €39.5M (€15.0M cash paid)
 - MM Customer Portfolio: €9M (€7.2M paid, rest in 12m)
 - ValoraData Bus. Unit: €2.38M (€1.7M paid, rest in 12m)

DEC 2020

Diff %

- New debt raised for ValoraData acquisition and CAPEX investments
- NFD/EBITDA over budgeted adj. EBITDA. although proforma EBITDA is higher

MAR 2021 13,464,930 4,681,514 R&D and Banks Debt LT 187.6% 3,842,500 3,267,500 M&A Related Debt LT 17.6% R&D and Banks Debt ST 1.402.931 1.591.604 -11.9% 507,171 M&A Related Debt ST 22,712,727 -97.8% **GROSS FINANCIAL DEBT** 19,217,532 32,253,345 -40.4%

	Cash at hand	7,669,940	22,957,175	-66.6%	
Ne	t Financial Debt	11,547,592	9,296,169	24.2%	
	Adj. EBITDA [*]	10,720,152	10,720,152	0.0%	
	NFD/EBITDA	1.08	0.87	24.2%	

- NFD/EBITDA calculated over budgeted adjusted EBITDA for 2021
- Convertible bonds not included as financial debt

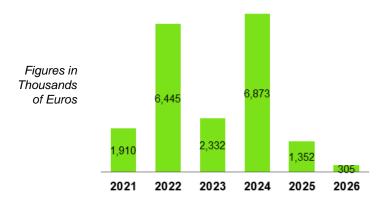
Figures in Euros


Current Investments not included in Cash at hand (€144K)

Net Financial Debt



Financial Debt Maturities





Share Evolution

- Share price rallied at the end of last year, as the market welcomed corporate transactions and new strategy, ending at €11.50, a 68.6% increase during the year
- Large amount of new shares issued, with a total of 11.64 million shares, including recently issued shares (3.9M) to pay for ONI
- At current price, market cap will be €116M and EV €128M, representing just over 10x EBITDA proforma
- Analysts very positive about the Company. GVC Gaesco targeting a €11.6 price

Comparables

	Gamma	The Private Cloud	iomart*	redcentric*
Country	UK	Italy	UK	UK
Annual Revenues 2020	£393.8M	€52.5M	£112.6M	£87.5M
EBITDA 2020 (margin %)	£79.0M (20%)	€18.3M (35%)	£43.5M (39%)	£20.6M (24%)
Enterprise Value (EV)	£1,763M	€503M	£347M	£256M
EV/ Revenues	4.5	9.6	3.1	2.9
EV/ EBITDA	22.3	27.5	8.0	12.4
Net debt 2020 (NFD/EBITDA)	-£48M (-0.6x)	€95M (5.2x)	£58M (1.3x)	£35M (1.7x)

SOURCE: Renta4, Gigas, ADL

^{*} Figures for iomart and Redcentric are for fiscal year ending March 2020 Rest of financial figures are for calendar year 2020. EV as of 19/MAY/2021

Q&A

Q1 2021 Results Investors Presentation



gigas

Moisés Israel, Chairman Diego Cabezudo, CEO

